
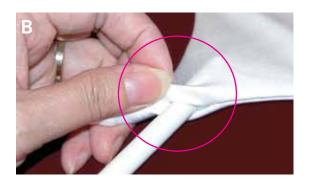
Tron Assembly Instructions

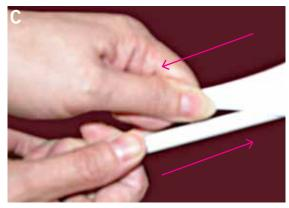




Locate the seam opening just under hanging tab (\mathbf{A}) .



Insert the **center pole** into opening and feed through across the shape into opposite point (\mathbf{B}) .



While pushing on **center pole**, stretch the end of the point over tip of the **center pole** (**C**).

