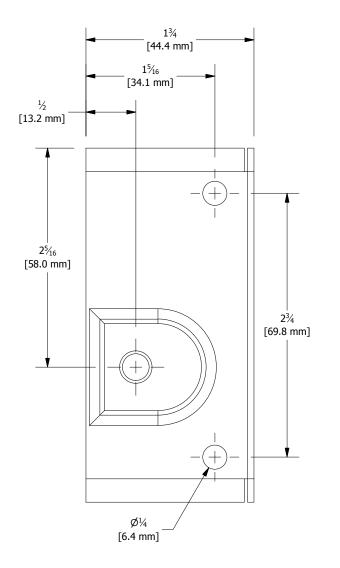
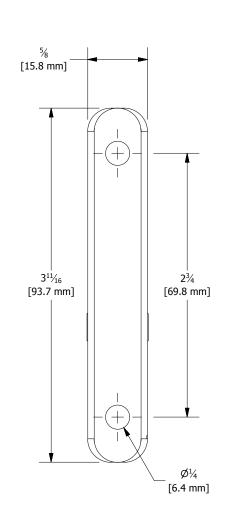
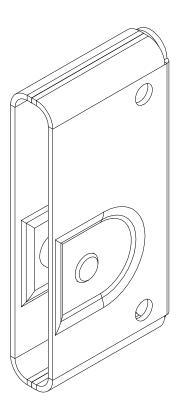
2



2





This drawing represents visual concepts and construction suggestions only. Please review construction methods and material details for suitability. Final approval is required before construction can begin. Please contact Rose Brand to discuss alterations to the project.



PO BOX 1536 SECAUCUS, NJ 07096 800-223-1624 RoseBrand.com $.0X = \pm 0.01$ $.00X = \pm 0.005$ $.000X = \pm 0.0005$

Unless stated otherwise.

stated otherwise.	ROSE BRAND
(= ± 1/16" = ± 1/2°	DUAL-LOC

REFERENCE FILE

DUAL-LOCK BUTT-JOINT LATCH FEMALE

OWG NO REV SIZE A A CALE FULL DRAWN BY DG DATE 4/25/2016 Sheet 1 of 1

4